IASC Country Dashboard on Protection from Sexual Exploitation and Abuse (PSEA)

November 2024. Developed by UNICEF on behalf of the Inter-Agency Standing Committee. Data reflects the year 2023. Accessible at: [https://psea.interagencystandingcommittee.org/country-dashboard]

Sudan



Coordination

Status of Inter-Agency PSEA Network 4 Not Available [Scale]

Scale 1: PSEA Network has not been formally established.

Scale 2: PSEA Network is established with endorsed Terms of Reference, representation from United Nations Country Team/Humanitarian Country Team members, INGOs/NGOs and clear Network roles and responsibilities.

Scale 3: PSEA Network has a budgeted Action Plan in place.

Scale 4: PSEA Network is fully operational.



Scale 1: The United Nations Country Team/Humanitarian Country Team has partially fulfilled its core functions as the senior-level body accountable for PSEA Scale 2: The United Nations Country Team/Humanitarian Country Team has fulfilled all core functions of its role as the senior-level body accountable for PSEA

PSEA coordinator reports directly to the Resident /Humanitarian Coordinator (RC/HC)

Status of the PSEA Network's coordination



Scale 1: There is neither PSEA Coordinator nor Co-chair in place Scale 2: PSEA Network is formally led by CO-chairs Scale 3: PSEA Network is formally led and/or supported by a PSEA Coordinator Scale 4: PSEA Network has both Coordinator and Co-chairs

Status of integration of PSEA into Humanitarian Response Plan



Scale 1: The HRP does not integrate PSEA

Scale 2: PSEA is integrated in the HRP as a cross-cutting issue

Scale 3: PSEA activities are included in the HRP Budget

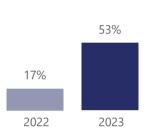
Scale 4: HRP monitoring framework includes inter-sector-level PSEA indicators

PSEA Network Membership

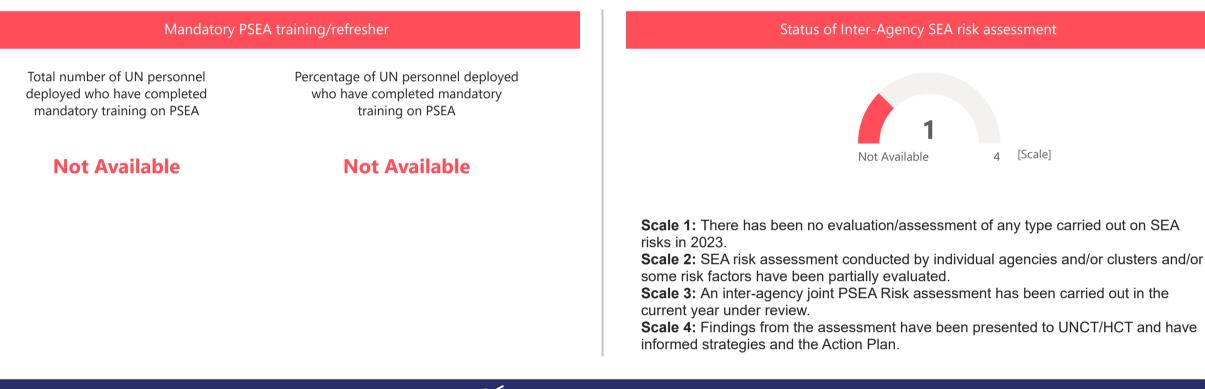
No coordinator in place



Percentage of the budget allocated for the following year



Prevention



Reporting



Scale 1: SOPs are nonexistent.

Scale 2: SOPs are drafted but have not been endorsed by the UNCT/HCT.

Scale 3: SOPs have been developed and endorsed by UNCT/HCT.

Scale 4: SOPs are rolled out and frequently reviewed/updated

Percentage of allegations reported to the PSEA Network and promptly responded to

Not Available

Percentage of population who have access to safe & accessible SEA reporting channel

Awareness-raising on PSEA

Number of people engaged through awareness-raising activities & community mobilisation interventions Number of sites with awareness raising campaigns on reporting

Not Available

Not Available

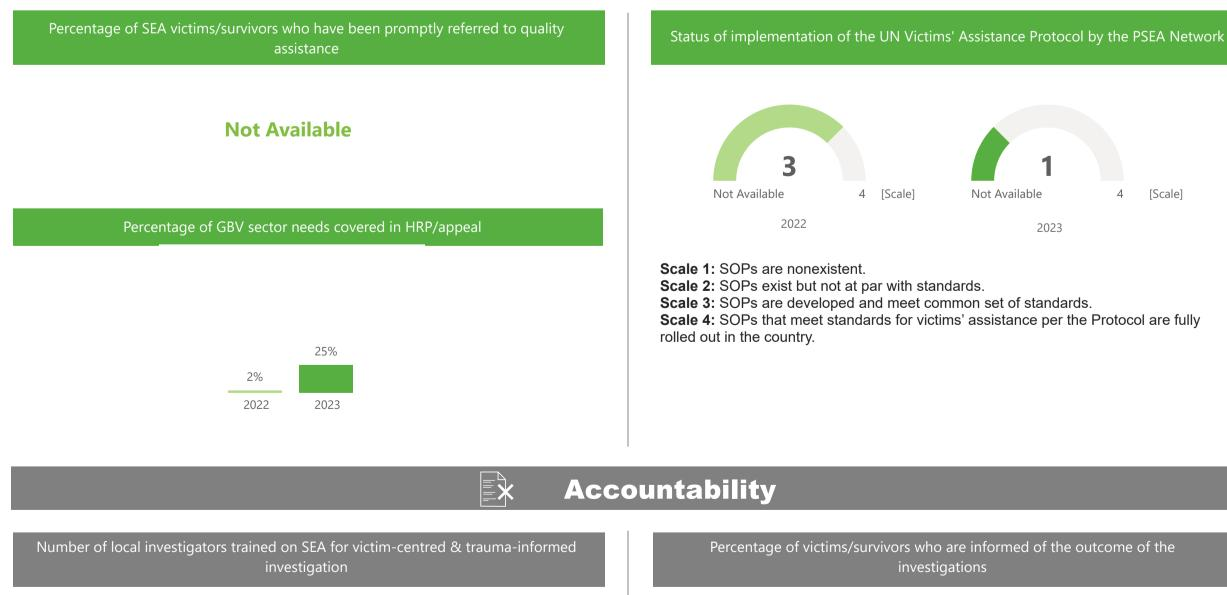


Assistance

3

2022

Not Available



Percentage of victims/survivors who are informed of the outcome of the investigations

[Scale]

4

Not Available

2023

[Scale]

Not Available Not Available 2022 2023

Percentage of implementing partners assessed based on the IASC Harmonised Implementation Tool on PSEA capacity

Percentage of CSO implementing partners assessed as having low or medium capacity based on the IASC Harmonised Implementation Tool on PSEA capacity

Not Available

0

Not Available